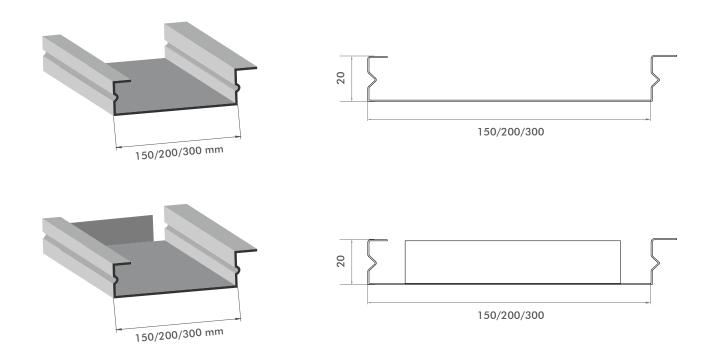


CB150, CB200, CB300 Plank





CB150, CB200, CB300 Plank



Description

Main features

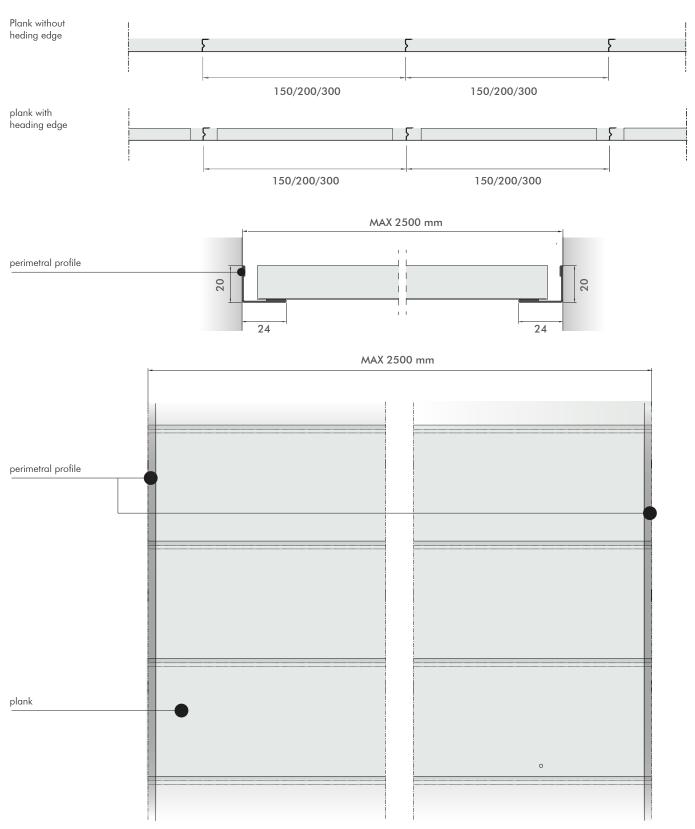
CB Planks are characterised by a specific male – female joint that guarantees rigidity to the assembled system;

CB planks provide a perfect lay on assembling, using a perimetral profile covering distance up to 2,5 meters.

CB planks can also be mounted on the T4 structure

Dimensions	-CB150, CB200, CB300 Plank: 150 mm; 200 mm; 300 mm			
Height	20 mm			
Gap	none			
	-Coil coated Steel: 0,5 mm; 0,6 mm; 0,8 mm RAL 9003, 9006			
	-Coil coated Aluminum: 0,5 mm; 0,6 mm; 0,8 mm RAL 9003, 9006			
Material, Thickness and Colour	(custom RAL on request)			

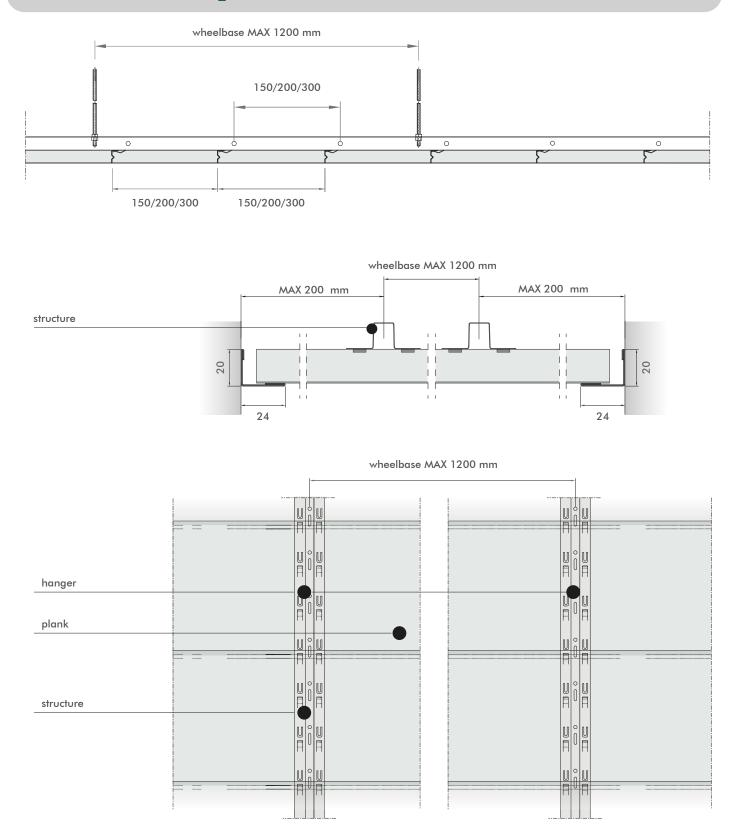
CB150, CB200, CB300 Plank_Mounted in support



NOTE : wheelbase indicated refer to material mounted in interior spaces and completed by any "L" perimeter profile and are to be considered valid only in relation to the weight of the metal ceiling.

These indications are generic and in any case remain to be verified for each individual order, in relation to the material identified for the crosspiece and plank, and relative thickness.

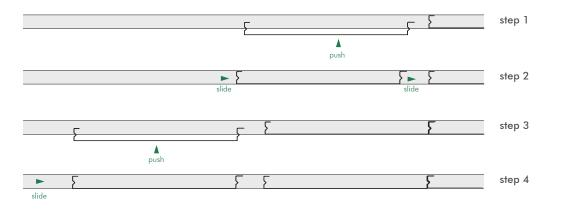
CB150, CB200, CB300 Plank_Mounted with structure

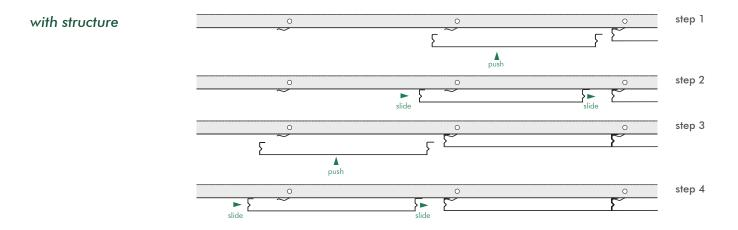


NOTE : wheelbase indicated refer to material mounted in interior spaces and completed by any "L" perimeter profile and are to be considered valid only in relation to the weight of the metal ceiling. These indications are generic and in any case remain to be verified for each individual order, in relation to the material identified for the crosspiece and plank, and relative thickness.

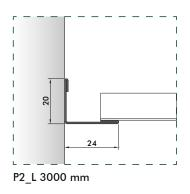
Mounting system

in support on perimetral profile

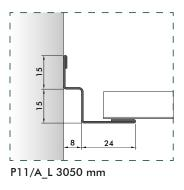


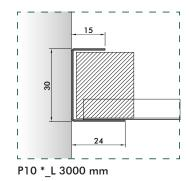


Perimetral's details



Each profile can be achieved with customized section in according to customer's requests.





* Supplied on request with polystyrene to maintain in the form the cut panel (supplied not pre-assembled)

Performance and technical data

Perforation type	a,,*	Classe**	Recycled content (%)***	Reaction to fire class****	%RH
Plank not perforated	0,10	NC	<30	A1	95
R0701	0,55	D	<30	Al	95
R1511	0,70	С	<30	Al	95
R211	0,70	С	<30	Al	95
R2516	0,75	С	<30	Al	95
D1522	0,75	С	<30	Al	95
D222	0,70	С	<30	Al	95

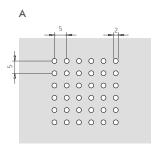
including non-woven fabric (black TNT) certified and hot applied. according to EN ISO 11654 *

**

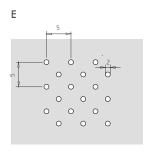
according to EN ISO 11654
please note that all aluminum and steel products are 100% recyclable.
Intended use of the product according to EN13964: 2014 / A1: 2006: Components of suspended ceiling membranes for internal use in buildings. System of assessment and verification of constancy of performance of the construction product: SYSTEM 3.
***** for any other technical information, please contact our sales or technical office.

Perforation Options

Diameter 2 mm

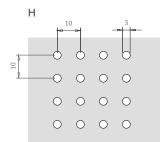


For width: 300 Perforation area: regular Inter-axes: 5x5 mm Perforation surface: 11% approx.

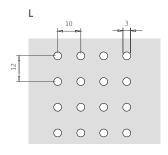


For width: 300 Perforation area: diagonal Inter-axes: 5x5 mm Perforation surface: 22% approx.

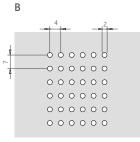
Diameter 3 mm



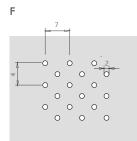
For width: 300 Perforation area: regular Inter-axes: 10x10 mm Perforation surface: 7% approx.



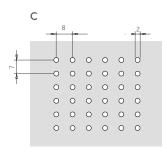
For width: 100 - 150 - 200 Perforation area: regular Inter-axes: 10x12 mm Perforation surface: 5% approx.



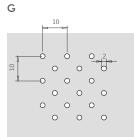
For width: 100 - 150 - 200 Perforation area: regular Inter-axes: 4x7 mm Perforation surface: 11% approx.



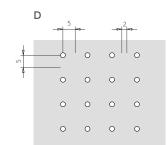
For width: 100 - 150 - 200 Perforation area: diagonal Inter-axes: 4x7 mm Perforation surface: 22% approx.



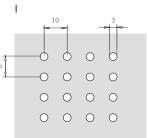
For width: 100 - 150 - 200 Perforation area: regular Inter-axes: 8x7 mm Perforation surface: 5% approx.



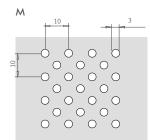
For width: 300 Perforation area: diagonal Inter-axes: 10x10 mm Perforation surface: 11% approx.



For width: 300 Perforation area: regular Inter-axes: 10x10 mm Perforation surface: 5,5% approx.



For width: 100 - 150 - 200 Perforation area: regular Inter-axes: 10x6 mm Perforation surface: 11% approx.



For width: 300 Perforation area: diagonal Inter-axes: 10x10 mm Perforation surface: 14% approx.

Diameter: 3 mm Perforation area: diagonal Inter-axes: 5x8.7 mm Perforation surface: 32% approx.

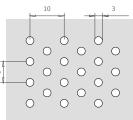
0000



J

5

8.7



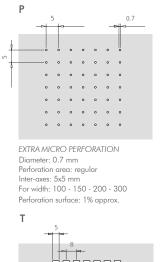
For width: 100 - 150 - 200 Perforation area: diagonal Inter-axes: 10x6 mm Perforation surface: 23% approx.

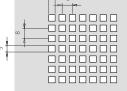
All dimensions are nominal and expressed in mm. All details are subject to change without notice.

For any clarifications, please contact our commercial office - +39 0362 625652 - info@profilsystem.com

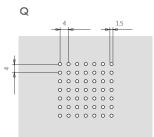
Perforation Options

Various

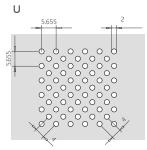




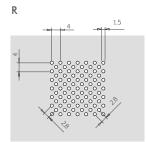
Hole: 5x5 mm Perforation area: square Inter-axes: 8x8 mm For width: 100 - 150 - 200 - 300 Perforation surface: 40% approx.



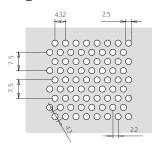
MICRO PERFORATION Diameter: 1.5 mm Perforation area: regular Inter-axes: 4x4 mm For width: 100 - 150 - 200 - 300 Perforation surface: 11% approx.



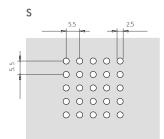
Diameter: 2 mm Perforation area: diagonal Inter-axes: 5.655x5.655 mm Perforation surface: 20% approx.



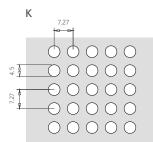
MICRO PERFORATION Diameter: 1.5 mm Perforation area: diagonal Inter-axes: 4x4 mm For width: 100 - 150 - 200 - 300 Perforation surface: 22% approx. Z



Diameter: 2.5 mm Perforation area: diagonal Inter-axes: 4.3x7.5 mm Perforation surface: 30% appross.



Diameter: 2.5 mm Perforation area: regular Inter-axes: 5.5x5.5 mm For width: 100 - 150 - 200 - 300 Perforation surface: 16% approx.



Diameter: 4.5mm Perforation area: regular Inter-axes: 7.27x7.27 mm Perforation surface: 30% approx.

General informations

Technical standards

All Profilesystem products are CE marked according to EN 13964. They are also accompanied by the Declaration of Performance (D.O.P.) as required by European regulation 305/11 concerning the placing of construction products on the market. For applications in particularly aggressive environments such as swimming pools, industrial installations with chemical and / or corrosive fumes, check the most suitable material and surface treatment with the technical or commercial office of Profilesystem.

Storage

All products are carefully packed and placed on special pallets and secured by strapping and film wrapping. On request we can provide the package complete of cardboard corners, bubble wrap and polystirene to reduce the risks during transport.

It is always recommended to handle all packaging with the most care, avoiding shocks and practices that damage the contents. The packed material is stored in closed, clean and dry places until the time of pic-up.

Do not expose filmed products to heat sources and do not leave theme under the sun.

Installation

The metal ceiling are installed manually by the installator depending on the type and model you choose.

The material should be stored in closed, clean and dry places until the time of installation.

Do not rest on the ground and not leave the products on site without the original package issued at the time of delivery.

Avoid the contact between material and water, solvents, degreasers and aggressive liquids.

Cleaning and Maintenance

Metal ceilings, thank to the easy washing and cleaning are also a guarantee in terms of hygiene.

To remove dust, stains or smudges you can use carefully a clean, dry cloth or moistened with neutral detergent, or non-abrasive and non-aggressive disinfectants.



ITALY Head quarter & showroom

Via Don Luigi Sturzo,3 - 20822 Seveso (MB) Italy tel: +39 0362 625652 - fax: +39 0362 306733 www.profilsystem.com

DUBAI Sales offices & showroom

TOP 27 CONSULTING JLT Office 3205 - JBC2 Cluster V - JLT Dubai - United Arab Emirates middleeast@profilsystem.com CHILE Sales offices & showroom

COMERCIAL E.V.A. Limitada Avenida La Dehesa 1844 Ufficio 714 Lo Barnechea, Santiago de Chile tel: +59 9 51599037 info@nenzi.cl

SPAIN Sales offices & showroom

PROFILSYSTEM EPC Techos de Aluminio C/ Lluís Companys, 52 08810 Sant Pere de Ribes, Barcelona tel: +34 666 431 921 info@profilsystem.es

Our offices are at your disposal

SALES OFFICE ITALY:

Elis Zappino elis@profilsystem.com Skype ID elis.zappino

Dott. Riccardo Ghezzi riccardo@profilsystem.com Skype ID ghezziriccardo

EXPORT OFFICE:

Dott. Alexa Maj export@profilsystem.com Skype ID Alexa Maj

TECHNICAL OFFICE:

Arch. Manuela De Cristofaro tecnico@profilsystem.com Skype ID Manuela De Cristofaro

SHIPPING OFFICE:

Chiara Talon chiara.talon@profilsystem.com Skype ID talon.chiara